

# Actuator Weather Shield & Installation Instructions- Model WS2

Design Features - Dowco's Actuator Weather Shield provides moderate protection against weather conditions for actuators mounted outdoors. It is not designed as a watertight enclosure, but prevents extreme exposure to harsh elements that may cause damage to the actuator. Two knockout holes along the base allow for easy conduit connection to the housing.

### STANDARD CONSTRUCTION

#### **WEATHER SHIELD:**

.040" thk. aluminum, alloy 3003-H14- Standard 18 gauge galvanized steel

#### FINISH:

If applied to louver, upon request weather shield can match louver finish.

### **GASKET:**

1/2" x 1/8" Neoprene Gasket

### **COMPATIBILITY:**

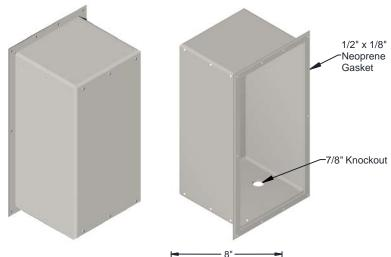
Honeywell Motors Siemens Motors Belimo Motors

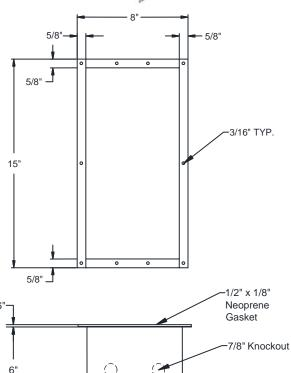
## **OPTIONAL CONSTRUCTION**

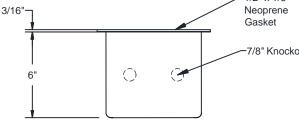
MATERIAL- Available in a heavier gauge. FINISH - Available in Galvanized, Stainless Steel or as requested.

# **INSTALLATION:**

- Installer must be a trained technician and read instructions thoroughly before beginning installation.
- Check for damages that may have occurred during shipment. Weather shield shall be shipped as a single piece with pre-attached neoprene gasket.
- Check to make sure actuator is appropriate and capable of fitting within weather shield dimensions.
- Install the actuator as required by actuator instructions.
- Adjust actuator anti-rotation strap to fit inside the weather shield, if necessary.
- Locate actuator wires and thread through pre-drilled knockouts located at the base of the weather shield.
- Center the weather shield around the actuator and onto the louver/damper.
- Using self-tapping screws, drill weather shield into place. Use plastic plugs to cover any unused holes.
- After securing weather shield onto louver/damper, run a test to check that screws do not interfere with blade movement.







ARCHITECT/ENGINEER			CUSTOMER
OTV	10/	ш	DESCRIPTION
QII	VV	П	DESCRIPTION
	QTY		



**DEPENDABLE PRODUCTS SINCE 1955** 

## SAFE-AIR OF ILLINOIS INC.

Engineering and General Offices

1855 South 54th Avenue, Cicero, Illinois 60804 Phone 708-652-9100 FAX 708-652-9158